

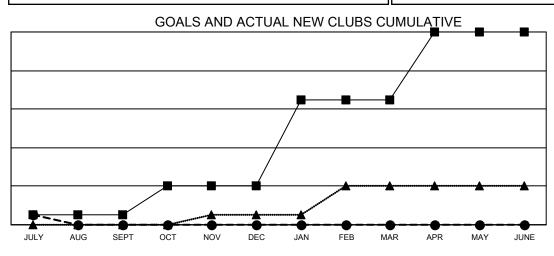
GAT MONTHLY MEMBERSHIP PROGRESS REPORT

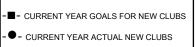
Multiple District A

Results as of: 7/31/2020

LOCATION: ONTARIO

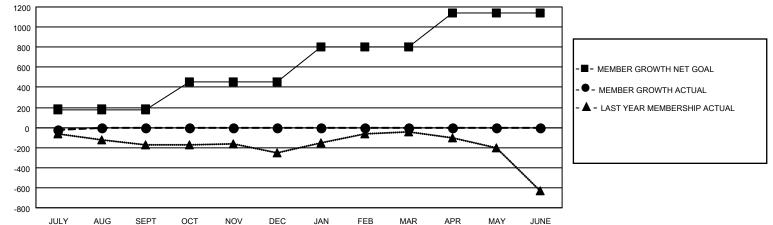
Clubs				Members					
RESULTS FOR 2020-2021				RESULTS FOR 2020-2021					
QUARTER	NEW CLUB GOAL	NEW CLUBS	DROPPED CLUBS	QUARTER	MEMBER GROWTH NET GOAL	MEMBER GROWTH ACTUAL	DROPPED MEMBERS ACTUAL (including transfers)		
JULY/AUG/SEPT	1	1	4	JULY/AUG/SEP	т 180	107	109		
OCT/NOV/DEC	3	0	0	OCT/NOV/DEC	070	0	0		
JAN/FEB/MAR	9	0	0	JAN/FEB/MAR	355	0	0		
APR/MAY/JUNE	7	0	0	APR/MAY/JUNE	335	0	0		





- LAST YEAR ACTUAL NEW CLUBS





DROPPED CLUBS: 4		36 CLUBS OF 524 ADDED 1 OR MORE	GENDER DISTRIBUTION		
		NEW MEMBERS	MALE	8,538 (70.07%)	
			FEMALE	3,647 (29.93%)	
DROPPED MEMBERS					
DECEASED	14	CLICK HERE FOR CUMULATIVE	TOTAL FAMILY UNIT MEMBERS		2,181
CLUB CANCELLED 0		MEMBERSHIP DATA			1,116
OTHER 95			FAMILY MEMBERS PAYING HALF		
TOTAL	109				

© Copyright 2020, Lions Clubs International, All Rights Reserved.